Phonics

November 2020

What is phonics?

- Phonics is learning the different sounds that are used to make up words in the English language
- ► There are 44 phonemes (different sounds) that are used to make up all of the words in the English language
- ► There are different ways of writing these sounds graphemes
- ► We teach phonics systematically so that children build up their knowledge of the different phonemes and graphemes so that they can read and write.

Why do we teach phonics?

- It has been proven that following a systematic program of phonics helps children to read and write confidently and successfully
- Some words aren't phonically decodable we teach strategies for these tricky words
- ► Knowing the names of the letters of the alphabet is also important we talk about those as the names of the letters

What scheme do we use?

- ► We follow Letters and Sounds to teach phonics it shows the order to teach the sounds in so that the children are being exposed to the most common spelling for each sounds and the sounds that they are going to meet more often e.g. s is our first sound
- We also enrich this with other resources online videos and games

Phonics Terminology Phoneme > The smallest unit of sound Grapheme . The written form of a phoneme (1-4) Digraph - A 2 Letter grapheme for 1 sound Trigraph = A 3 letter grapheme for 1 sound Vowel 7 a, e, i, o, u Consonant - All letters that are not vowels Vowel digraph - 2 vowels to make 1 sound Consonant digraph - 2 consonants to make I sound Syllable - Unit of pronounciation with 1 vowel sound Split digraph - 2 vowels split by a consonant Schwa - An 'wuh' sound Pure sound - Clear pronounciation, no schwa CVC -> Consonant, vowel, consonant CCVC -> Consonant, consonant, vowel, consonant





Alternative sounds

C

k

ck


























5





V











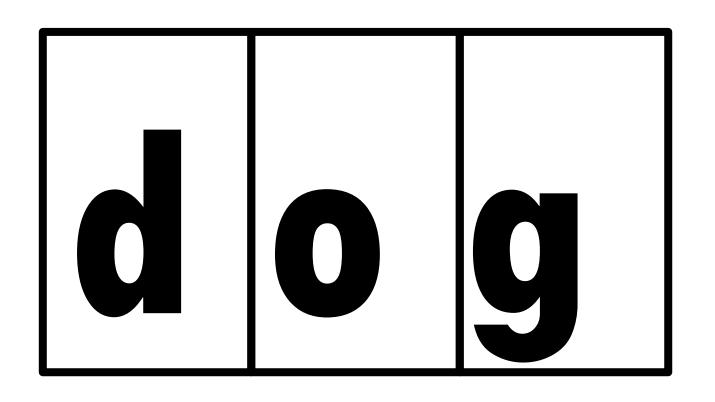
Sound buttons



Sound buttons



Phoneme Frame

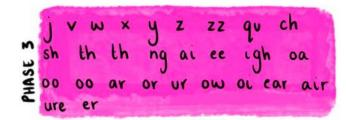


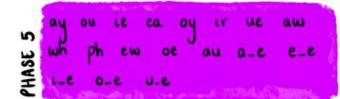
How do we teach it?

- The sounds that we learn are split into phases.
 - ► Phase 1 recognising sounds
 - Phase 2 mostly single letter sounds
 - ▶ Phase 3 less common single letter sounds, digraphs
 - Phase 5 alternative graphemes, split digraphs
- Revisit, teach, practise, apply
- Segment and blend
- Tricky words
- Alphabet

PHASE PROGRESSION







What resources do we use?

- ► Letters and Sounds
- Phonics Play
- ► Videos e.g. Geraldine the Giraffe
- ► Flashcards
- Sound Mats
- ▶ Lots of different letters in the environment

How can you help at home?

- Encourage children to use phonic strategies when reading
- Practise the sounds at home
- Watch Geraldine the Giraffe and Alphablocks
- ► Point out writing in the environment signs, labels etc.